

An experience in implementing the Promising Zone sample size re-estimation methodology in a phase 3 oncology study

Nikhil Chauhan, Director Biostatistics, BTG

Forward-looking statements



This presentation and information communicated verbally to you may contain certain projections and other forward-looking statements with respect to the financial condition, results of operations, businesses and prospects of BTG plc ("BTG"). These statements are based on current expectations and involve risk and uncertainty because they relate to events and depend upon circumstances that may or may not occur in the future. There are a number of factors which could cause actual results or developments to differ materially from those expressed or implied by these forward-looking statements. Any of the assumptions underlying these forward-looking statements could prove inaccurate or incorrect and therefore any results contemplated in the forward-looking statements may not actually be achieved. Nothing contained in this presentation or communicated verbally should be construed as a profit forecast or profit estimate. Investors or other recipients are cautioned not to place undue reliance on any forward-looking statements contained herein. BTG undertakes no obligation to update or revise (publicly or otherwise) any forwardlooking statement, whether as a result of new information, future events or other circumstances. Neither this presentation nor any verbal communication shall constitute an invitation or inducement to any person to subscribe for or otherwise acquire securities in BTG.

© 2015 BTG International Ltd. All rights reserved. "See More, Reach Further, Treat Smarter" and "Imagine where we can go." are trademarks of BTG International Ltd. BTG and the BTG roundel logo are registered trademarks of BTG International Ltd. CroFab and DigiFab are registered trademarks of BTG International Inc. Voraxaze is a registered trademark of Protherics Medicines Development Ltd. LC Bead, LC BeadM1, and Bead Block are registered trademarks of Biocompatibles UK Ltd. TheraSphere is a registered trademark of Theragenics Corporation used under license by Biocompatibles UK Ltd. EKOS and EkoSonic are registered trademarks of EKOS Corporation. Varithena Solutions Center and HASTI are trademarks of Provensis Ltd. RePneu is a registered trademark of PneumRx, Inc. Protherics Medicines Development Ltd, Biocompatibles UK Ltd, EKOS Corporation, Provensis Ltd, and PneumRx, Inc. are all BTG International group companies. Zytiga is a trademark of Johnson; Lemtrada is a trademark of Genzy me Corporation; Xuriden is a trademark of Wellstat Therapeutics Corporation; BeneFix is a trademark of Genetics Institute, LLC.

Outline



- Study background
- Design options
- Selection of sample size re-estimation method
- Promising zone method
- Sample size calculations
- Regulatory authority interactions

Study background



- Device study, in oncology
 - Randomised control trial
 - Open-label
 - Time-to-event primary endpoint
 - Primary objective to obtain FDA marketing approval
- Study was ongoing
 - In early stages
 - No adaptive features
- Uncertainty in estimated treatment effect size
 - Published literature suggests treatment effect size may depend on aetiology, and other aspects of the disease

Study design options



- Option 1: Leave as is
 - But what if estimated treatment effect size is incorrect?
 - Considered too risky
- Option 2: Reduce treatment effect size and include interim analyses
 - Up-front commitment to large study
 - Considered to provide insufficient flexibility
- Option 3: Maintain treatment effect size and include unblinded sample size re-estimation
 - Predicted enrolment rates examined to ensure enrolment would not need to be suspended
 - Considered to offer sufficient flexibility

Sample size re-estimation methods



Solutions to preserve Type I error

- Combination of p-values before and after interim analysis
 - Pre-specify combination function
- Preserve conditional Type I error
 - Set conditional Type I error for re-designed trial = conditional Type I error of current study design
- Weighted statistics (Cui, Hung and Wang, 1999)
 - Down weights contribution of sample after interim analysis
 - Contradicts premise that "all patients are equal"

Promising Zone method (Mehta and Pocock, 2011)



Overview

- Size of increase in sample size based on interim analysis results
- Allowed only when interim results fall into the 'Promising zone'
 - Promising zone is defined based on conditional power

Advantages

- Uses conventional test statistics
- Equally weighted observations
- Sample size increased only when interim results are 'promising' (cf Option 2)

Disadvantage

 Spuriously positive interim analysis results could lead to sample size not being increased, resulting in an underpowered study



Type I error preservation

- Let $CP_1 = P_{Z_1}(Z_2 > c_2 \mid Z_1 = z_1)$
 - be the conditional power at first interim analysis
 - conditional probability of rejecting the null hypothesis at the final analysis given the interim results and the pre-planned sample size
- For CP₁ ≥0.5, the sample size may be increased and final analysis conducted using the conventional statistic, without inflating Type I error
- In fact, Type I error preservation holds for CP_1 slightly less than 0.5, (eg, ≥ a lower boundary = CP_{min}), in a design specific manner



Design Adaptation Zones

Unfavourable: $CP_1 < CP_{min}$

Promising: $CP_{min} < CP_1 < 1 - \beta$

Favourable: $CP_1 \ge 1 - \beta$

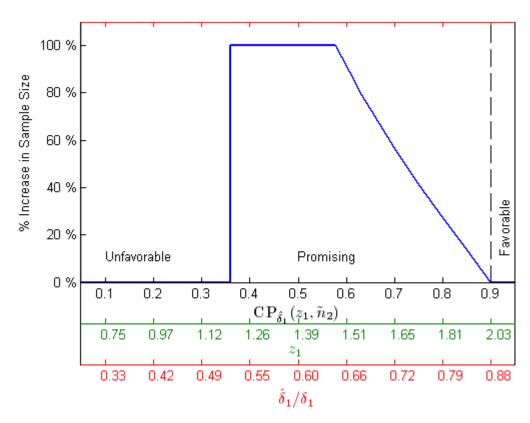
→ Maintain sample size

 \rightarrow Increase sample size

→ Maintain sample size



Figure 1. Partitioning of Interim Result into Zones(t) and % Sample Size Increase in Each Zone: An Illustrative Example where $n_{\text{max}}/n_2 = 2$, $n_1/n_2 = 0.5$, one-sided $\alpha = 0.025$, and $1 - \beta = 0.9$.





• Some slight modifications

- Decision to only allow 'fixed' sample size increase
 - Rather than 'sliding scale' approach
 - Due to possibility of treatment effect size being back-calculated
- Inclusion of non-binding futility boundary
- Sample size re-estimation performed at second interim analysis

Design Adaptation Zones at 2nd interim analysis

Futility $CP_2 < CP_{fut} \rightarrow Stop for futility$

Unfavourable $CP_{fut} < CP_2 < CP_{min}$ \rightarrow Maintain sample size

Promising $CP_{min} < CP_2 < 1 - \beta$ \rightarrow Increase sample size

Favourable $CP_2 \ge 1 - \beta$ \rightarrow Maintain sample size

Efficacy boundary crossed → Stop for efficacy

Sample size calculations



- Computations performed in SAS PROC SEQDESIGN and EAST
- Timing of interim analyses and alpha spending options discussed with team
 - Based on predicted enrolment rates to ensure enrolment would not need to be suspended
 - Sufficient power to stop early for efficacy if treatment effect is large
 - Power family alpha spending methods considered
 - O'Brien-Fleming (ρ = 0.5)
 - $-\operatorname{Pocock}(\rho=0)$
 - Other values of ρ

	OBF	ρ=0.25	Pocock
Number of events	202	208	222
Number of patients	332	342	365
Timing	46	47	47
Power for ∆=6mo	0.55	0.61	0.66
Power for ∆=8mo	0.68	0.73	0.78
Power for ∆=10mo	0.79	0.83	0.86



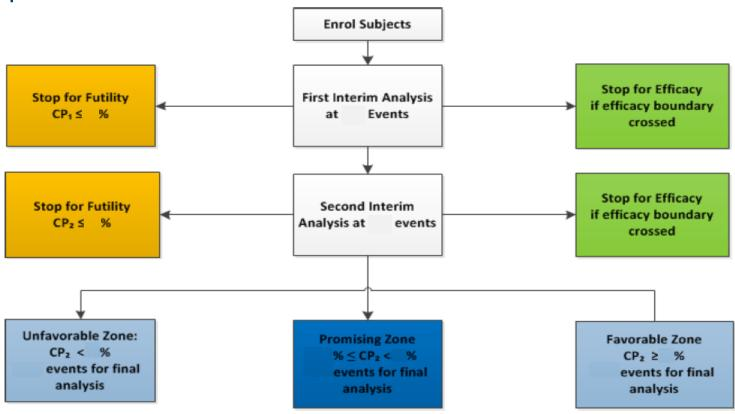
- Protocol amendment submitted to FDA
 - Conditional approval
 - To mitigate the introduction of operational bias into this open-label study, please have operational procedures in place to ensure that the IDMC does not reveal unblinded interim results to study investigators per the recommendations given in Mehta and Pocock (Stat. Med., 2011).
 - You need to specify your adaptive method more clearly and justify it.
 For example, with your method, what values for the conditional power
 cause the sample size to increase or not increase? Also do the similarities
 between your method and Mehta and Pocock's method imply that your
 method controls the type 1 error?



- IDMC charter includes the following to minimize operational bias:
 - Unblinded CRO statistician and statistical programmer(s), who are not otherwise be involved in the study, will perform the interim analyses
 - IDMC members required to maintain strict confidentiality of study data
 - Not share any study data or information about the study with any individual external to the IDMC, including study investigators and Sponsor staff involved in operational aspects of the study
 - Fixed sample size increase allowed (vs 'sliding scale' approach)
 - Procedure mapped out for notifications to be followed by IDMC if recommendation to stop study or to increase sample size



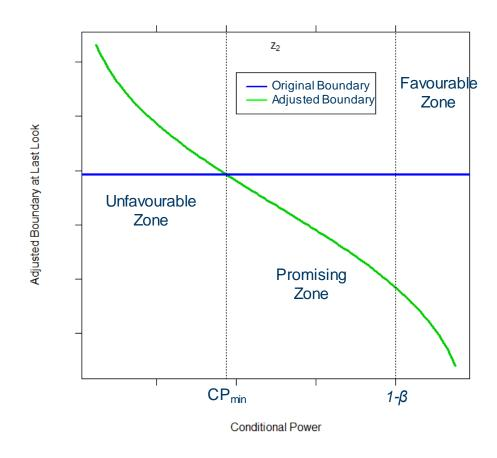
Responses to FDA



CP₁ = Conditional power at the first interim analysis; CP₂ = Conditional power at the second interim analysis



• Theoretical explanation of control of Type I error and derivation of CP_{min}





- Simulation study also conducted
 - Type I error assessment
 - Assuming hazard ratio = 1 and nominal one-sided alpha = 2.5%

Zone	Prob. of entering each zone (%)	Prob. of declaring efficacy (%)		
		Group Sequential	Promising Zone	
		Design	Design	
Futility	89.9	0	0	
Unfavourable	3.8	4.5	4.5	
Promising	4	11.9	9.2	
Favourable	1.1	27.2	28.2	
Efficacy	1.2	100	100	
All Trials	100	2.133	2.025	

Average sample sizes, number of events, study durations also provided



- Simulation study
 - Type II error assessment also provided to FDA
 - Assuming hazard ratios corresponding to both original and increased sample sizes

Zone	Prob. of entering each zone (%)	Prob. of declaring efficacy (%)		
		Group Sequential	Promising Zone	
		Design	Design	
Futility	13.6	0	0	
Unfavourable	4.7	54.8	55.2	
Promising	15.3	74.5	94.8	
Favourable	12.5	88.6	89.3	
Efficacy	53.9	100	100	
All Trials	100	82.2	85.4	

Conclusions



- Sample size re-estimation offered by the promising zone method fitted needs of BTG
- Positive experience with device branch of FDA
 - FDA agreement to change design of an ongoing, open-label study
- Able to show control of Type I error theoretically, but simulation study gave additional assurance
- Our study investigators tell us they like the "Promising Zone" concept!



Questions